

COUNTERLINE - CATERING/OUTDOOR GRIDDLE Heavy Duty, Thermostatic and Manual, Gas

Standard Features

- Available in 18" and 24" widths
- 30,000 BTU (NAT or LP) burner per 12" Thermostatic Models
- Electronic spark ignition (battery)
- 316L stainless steel front, rear, sides, and bottom panels
- Reinforced, insulated double wall sides
- 1" thick polished rolled steel plate
- 5" high 316L stainless steel rear and side splash guards
- 3/4" rear gas connection and pressure regulator
- Protected flue opening
- Exclusive "NO COLD" Zone Uniform heat distribution across surface
- Each burner equipped with runner tube
- Grease drawers with large capacity
- Fully welded griddle plate with protected exhaust vent

Standard Features of Thermostatic Griddle Models

- "Insta-on" thermostatic controls for precise settings between 200°F and 400°F
- Imbedded load sensing thermostat
- Flame failure safety device

Thermostatic Griddles: HDG-18-316L, HDG-24-316L



(Model HDG-24-316L)

STANDARD CONSTRUCTION SPECIFICATIONS

Exterior Finish: Front, rear, sides and bottom panels are constructed of 316L stainless steel. Sides are reinforced and fully insulated. 5" rear and side splash.

Griddle Plate: 18" and 24" wide unit with one 30,000 BTU Fully welded, 1" thick polished steel griddle plate with side splash guards, and grease drawer.

Griddle Controls: Independent, "Insta-on" thermostatic controls with uniform temperature range of 200°F to 400°F.

Legs: Stainless steel 4" adjustable legs.

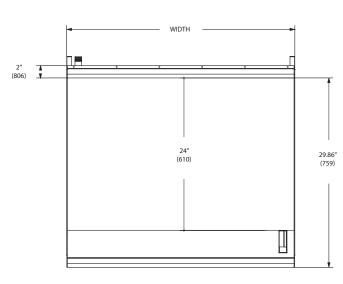
Gas Heat Control System: Each griddle is heated by a "U" shaped burner. Each burner is controlled by a thermostatic control. For safety, each pilot has a flame failure device. A 3/4" rear gas connection is standard.





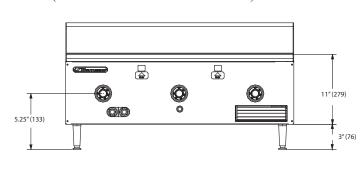


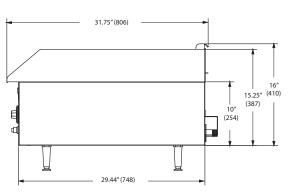




SHIPPING CRATE DIMENSIONS & WEIGHT						
Model	WIDTH	Number of Burners	CRATED WIDTH	CRATED DEPTH	CRATED WEIGHT	
HDG-18-316L	18" (457)	1	31" (788)	39" (991)	270 lbs (122 kg)	
HDG-24-316L	24" (610)	2	31" (788)	39" (991)	305 lbs (159 kg)	







UTILITY INFORMATION

GAS: Each unit has a 3/4" rear gas connection with a male NPT connector(female when regulator is added). Minimum supply pressure is 7" W.C. for natural gas and 11" W.C. for propane. All units require a regulated gas supply. pressure regulator included. If using a flexible

Model	Gas (BTU/HR)		
MODEL	Natural	PROPANE	
HDG-18-316L	30,000	30,000	
HDG-16-316L	20,000	20,000	
HDG-24-316L	60,000	60,000	
HDG-24-3 16L	40,000	40,000	

hose gas connection, the I.D. of the hose must not be smaller than the connector on the unit and must comply with ANSI Z21.69, providing an adequate means of restraint to prevent undue strain on the gas connection.

MISCELLANEOUS

- If casters are used with flex hose, a restraining device should be used to eliminate undue stain on the flex
- Minimum clearance from noncombustible construction is zero. Minimum clearance from combustible construction is 12" on sides and 8" on rear.
- Install under vented hood.
- Check local codes for fire and sanitary regulations.

NOTICE:

Southbend has a policy of continuous product research and improvement. We reserve the right to change specifications and product design without notice. Such revisions do not entitle the buyer to corresponding changes, improvements, additions or replacements for previously purchased equipment.

OPTIONS AND ACCESSORIES

- ☐ 316L Stainless steel stand ☐ All Terrain 10" casters
- Stainless steel plate shelf with or

- □ Chrome plated griddle plates
- 2" high insulator base for mounting on refrigerated base

- Grooved griddle plates



INTENDED FOR COMMERCIAL USE ONLY. NOT FOR HOUSEHOLD USE.

1100 Old Honeycutt Road, Fuguay-Varina, NC 27526 (919) 762-1000 www.southbendnc.com

without cutting board