

SkyLine ProS Natural Gas Boilerless Combi Oven 62 120V

ITEM #	
MODEL #	
MODEL #	
NAME #	
SIS #	



219681 (ECOG62K3O0)

SKYLINE PROS OVEN 6 FULL SHEET PANS (18" X 26")TOUCH-GAS 120V -**BOILERLESS**

Short Form Specification

Item No.

Combi oven with high resolution full touch screen interface, multilanguage, IPX5, ETL, EnergyStar, Ergocert

- BOILERLESS
- OptiFlow: air distribution system with 7 fan speed levels
- SkyClean: Automatic and built-in self cleaning system with integrated descale of the steam generator.
- 2 Cooking modes: Programs, Manual
- Special functions: MultiTimer cooking, Plan-n-Save, SkyHub homepage, agenda MyPlanner, automatic backup mode to avoid downtime
- USB port to download HACCP data, programs and settings. Connectivity to the cloud ready
- 6-point multi sensor core temperature probe
- Triple-glass door with double LED lights line







APPROVAL:

Main Features

AIA#

- Touchscreen: High resolution interface (translated into more than 30 languages including Spanish and French) color-blind friendly panel.
- Instant steam generator: Boilerless steaming function to add and retain moisture for high quality, consistent cooking results. Automatic moistener (11 settings)
- Dry, hot convection cycle (77 °F 575 °F/25°C 300 °C): ideal for convection cooking.
- EcoDelta cooking: cooking with food probe maintaining preset temperature difference between the core of the food and the cooking chamber.
- Programs mode: a maximum of 1000 recipes can be stored in the oven's memory, to recreate the exact same recipe at any time. The recipes can be group in 16 different categories to better organize the menu. 16-step cooking programs also available.
- MultiTimer: Special feature to manage up to 20 different cooking cycles at the same time in the same cavity guaranteeing even cooking results. Up to 200 MultiTimer available programs
- OptiFlow: airflow managent system to achieve maximum performance in cooking eveness and temperature control thanks to the special design of the cooking chamber, the high precision variable speed fan and the venting valve.
- Reversible Fan: 7 speed fan levels from 300 to 1500 RPM with reverse rotation for optimal evenness. Fan stops in less than 5 seconds when door is opened.
- Picture Management: upload full customized images of cooking cycles or food items
- Automatic cool-down and pre-heat function
- Reduced-Power Feature: To consume less energy during customized slow cooking cycles.
- SkyClean: Automatic self cleaning system with integrated descaling of the steam boiler. 5 automatic cycles (soft, medium, strong, extra strong, rinse-only) and green functions to save energy, water, detergent and rinse aid. Also programmable with delayed start.
- 2 cleaning detergent option available: the standard, solid and liquid as an option (requires accessory)
- Plan-n-Save: the oven organizes the sequence of the chosen cooking cycles to optimize the processes in the kitchen reduxing time and energy consumption.
- Make-it-mine: feature to allow full personalization or locking of the user interface by selecting what is visible on screen
- SkyHub:customizable homepageto allow the user to group their favorite functions for immediate access when operatina
- MyPlanner: on-screen agenda where the user can plan their daily work, set reminders for several users and receive personalized alerts for each activity
- GreaseOut: predisposed for integrated grease drain and collection for safer operations (dedicated base as optional accessory).
- USB port: to download HACCP data, share cooking programs and configurations. USB port also allows to



SkyLine ProS Natural Gas Boilerless Combi Oven 62 120V

- plug-in sous-vide probe (optional accessory).
- Connectivity: ready for real time access to connected appliances from remote and HACCP monitoring (requires optional accessory).
- e-learning: equipment trainings, how-to guides, and technical documentation easily accessible by scanning QR-Code with any mobile device.
- Back-up mode: self-diagnosis is automatically activated if a failure occurs to avoid downtime.
- Data Analytics: automatic consumption visualization at the end of the cycle.
- 6-point multi sensor core temperature probe for maximum precision and food safety.

Construction

- Human centered design: with 4-star certification for ergonomics and usability.
- Door handle: ergonomic wing-shaped design for handsfree door opening with elbow, to allow simple trays management (Registered Design at EPO).
- Seamless hygienic internal chamber with all rounded corners for easy cleaning.
- 304 AISI stainless steel construction throughout.
- Front access to control board for easy service.
- IPX 5 spray water protection certification for easy cleaning.
- Supplied with 6 tray rack for full size pans, 2 2/3" pitch.
- Triple thermo-glazed door: with 2 hinged inside panels for easy cleaning and double LED lights line.

Included Accessories

• 3 of Aisi 304 stainless steel grid (18" x 26") PNC 922076

Optional Accessories

combi oven

• Chicken racks, pair (2) (fits 8 chickens per rack)	PNC	922036	
• Single 304 stainless steel grid (12" x 20")	PNC	922062 🗆	
 Aisi 304 stainless steel grid (18" x 26") 	PNC	922076 🗖	
External side spray unit	PNC	922171 🗖	
Pair of frying baskets	PNC	922239 🗖	
Double-click closing catch for oven door	PNC	922265 🗆	
• Grid for whole chicken 1/1GN (8 per grid - 1,2kg each)	PNC	922266 🗖	
• USB Probe for sous-vide cooking (only for Touchline ovens)	PNC	922281 🗖	
 Kit universal skewer rack & (6) long skewer ovens (TANDOOR) 	PNC	922325 🗖	
 Universal skewer pan for ovens (TANDOOR) 	PNC	922326 🗆	
 Skewers for ovens, (6) 14" short (TANDOOR) 	PNC	922328 🗖	
Smoker for ovens	PNC	922338	
Multipurpose hook	PNC	922348	
 4 FLANGED FEET FOR 61,62,101,102 OVENS - 2" 100-130MM 	PNC	922351 🗖	
• Grease collection tray (2 2/5") for 62 and 102 ovens	PNC	922357 🗖	
• GRID FOR 8 WHOLE DUCKS (1.8KG, 4LBS) - GN 1/1	PNC	922362 🗖	
HOLDER FOR DETERGENT TANK - WALL MOUNTED	PNC	922386	
• Slide-in rack with handle for 62, and 102	PNC	922605	

•	Tray rack with wheels, 62 combi oven, h=80mm (3 1/6")	PNC	922611 🗖
•	Open base with tray support for 62 &102 combi oven	PNC	922613 🗖
•	Cupboard base with tray support for 62 & 102 combi oven	PNC	922616 🗖
•	External connection kit for detergent and rinse aid	PNC	922618 🗖
	Stacking kit for gas 62/62 combi ovens Stacking kit for gas 62 combi oven placed on 102 gas combi oven		922624 🗖 922625 🗖
•	Trolley for slide-in rack for 102 oven and blast chiller freezer	PNC	922627 🗖
•	Trolley for mobile rack for 2 stacked 62 combi ovens on riser	PNC	922629 🗖
•	Trolley for mobile rack for 62 on 62 or 102 combi ovens	PNC	922631 🗖
•	Riser on feet for 2 stacked 61 combi ovens	PNC	922633
•	Riser on wheels for 2 stacked 62 combi ovens, height=250mm (9 6/7in)	PNC	922634
•	Stainless steel drain kit for 61, 62 & 101, 102 combi oven, d=50mm (2")	PNC	922636
•	Plastic drain kit for 61, 62 & 101, 102 combi oven, dia=50mm (2")	PNC	922637 🗖
•	Trolley with 2 tanks for grease collection	PNC	922638
•	Grease collection kit for open base (trolley with 2 tanks, open/close device and drain)	PNC	922639 🗖
•	Wall support for 62 oven	PNC	922644
•	Dehydration tray, (12" x 20"), H=2/3" Flat dehydration tray, (12" x 20") Heat shield for 62 combi oven	PNC	922651 ☐ 922652 ☐ 922665
	Heat shield for stacked ovens 62 on 62 combi ovens	PNC	922666
•	Heat shield for stacked ovens 62 on 102 combi ovens	PNC	922667 🗖
•	Kit to convert from natural gas to LPG Kit to convert from LPG to natural gas Fixed tray rack, 62 combi oven, h=	PNC	922670 □ 922671 □ 922681 □
	h=85mm (3 1/3") Kit to fix oven to the wall		922687 🗖
	Tray support for 62 & 102 open base 4 adjustable feet with black cover for 61,62 & 101,102 combi ovens, 150-200mm (5 9/10in -7 9/1in)		922692 □ 922693 □
	Detergent tank holder for open base Tray rack with wheels, 62 combi oven, h= 65mm (2 1/2")		922699 □ 922700 □
	Tray rack with wheels, 62 combi oven, h=	PNC PNC	
•	Tray rack with wheels, 62 combi oven, h= 65mm (2 1/2") Probe holder for liquids 4 high adjustable feet for 61,62 & 101,102 combi ovens, 230-290mm (9in - 11 2/5in) Tray for traditional static cooking,	PNC PNC PNC	922700 □ 922714 □
•	Tray rack with wheels, 62 combi oven, h= 65mm (2 1/2") Probe holder for liquids 4 high adjustable feet for 61,62 & 101,102 combi ovens, 230-290mm (9in - 11 2/5in)	PNC PNC PNC PNC	922700 □ 922714 □ 922745 □ 922746 □
•	Tray rack with wheels, 62 combi oven, h= 65mm (2 1/2") Probe holder for liquids 4 high adjustable feet for 61,62 & 101,102 combi ovens, 230-290mm (9in - 11 2/5in) Tray for traditional static cooking, H=100mm (12' x 20") Double-face griddle, one side ribbed and	PNC PNC PNC PNC	922700 □ 922714 □ 922745 □ 922746 □

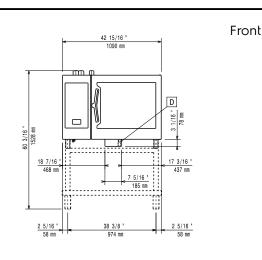


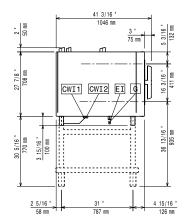
SkyLine ProS Natural Gas Boilerless Combi Oven 62 120V

PNC 925003 □
PNC 925005 □
PNC 925006 □
PNC 925008 □
PNC 930209 □
PNC 930210 🗆
PNC 930211 🗖
PNC 930212 🗖
PNC 930218 □



SkyLine ProS Natural Gas Boilerless Cómbi Oven 62 120V

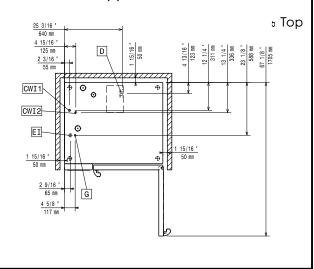




CWI1 = Cold Water inlet **Electrical connection**

CWI2 = Cold Water Inlet 2 G = Gas connection

DO = Overflow drain pipe



Electric

Supply voltage:

219681 (ECOG62K3O0) 120 V/1 ph/60 Hz

Electrical power, default: 1.5 kW

Circuit breaker required

Current consumption: 12.5 Amps

Gas

Gas Power: 28.3 kW

Standard gas delivery: Natural Gas G20

ISO 7/1 gas connection diameter:

1/2" MNPT

LPG:

Total thermal load: 96474.7 BTU (28.3 kW)

Water:

Side

Water inlet "FCW" connection: 3/4"

Pressure: 15-65 psi (1-4.5 bar)

Drain "D": 2" (50 mm)

Max inlet water supply

temperature: 86°F (30°C) Chlorides: <10 ppm Conductivity: >285 µS/cm Water drain outlet: 1 15/16" (50mm)

Water inlet cold 1: 3/4" Water inlet cold 2: 1/2"

Electrolux recommends the use of treated water, based on

testing of specific water conditions.

Please refer to user manual for detailed water quality

information

Installation:

Clearance: 2 in (5 cm) rear Clearance:

and right hand sides.

Suggested clearance for

20 in (50 cm) left hand side. service access:

Capacity:

6 - 2/1 Gastronorm GN: Max load capacity: 132 lbs (60 kg)

Full-size sheet pans: 6 - 18" X 26"

Key Information:

Door hinges: Right Side

External dimensions, Width: 42 15/16" (1090 mm) External dimensions, Depth: 38 1/4" (971 mm) External dimensions, Height: 31 13/16" (808 mm) Net weight: 335 lbs (152 kg)