

Profit from the Eagle Advantage®

# **Specification Sheet**

## **Short Form Specifications**



3-well unit with open front

#### Options / Accessories

- Overshelves\*
- ☐ Rolltop cover
- ☐ Food pans/insets
- ☐ Tray slides/shelves
- ☐ AutoFill® water fill system
- \* See Catalog Sheet #EG30.18 for more information on Flex-Master® overshelves

#### **EAGLE GROUP**

100 Industrial Boulevard, Clayton, DE 19938-8903 USA

Phone: 302-653-3000 • Fax: 302-653-2065

www.eaglegrp.com

Foodservice Division: Phone 800-441-8440 MHC/Retail Display Divisions: Phone 800-637-5100

For custom configuration or fabrication needs, contact our **SpecFAB® Division**. Phone: 302-653-3000 • Fax: 302-653-2065 • e-mail: quotes@eaglegrp.com

| Item No.: .    |  |
|----------------|--|
| Project No.: . |  |
| S.I.S. No.: .  |  |

# Spec-Master® Sealed Well Hot Food Tables—Enclosed Base, Stationary

#### MODELS:

| <b>□</b> SHT2CB-120  | ☐ SHT3CB-120  | ☐ SHT4CB-120  | ☐ SHT5CB-240* |
|----------------------|---------------|---------------|---------------|
| <b>□</b> SHT2CB-240* | ☐ SHT3CB-240* | ☐ SHT4CB-240* | ☐ SHT50B-240* |
| ¬ 011T000 400        | □ 0UT000 400  | - AUT 400 400 |               |

□ SHT20B-120 □ SHT30B-120 □ SHT40B-120 □ SHT40B-240\* □ SHT30B-240\* □ SHT40B-240\*

#### Construction

- All type 430 stainless steel construction.
- Sealed-in heat wells, each with individual controls, allow for wet or dry application.
- Built-in drainage eliminates the need for spillage pans, reducing clean-up time.
- Poly cutting board, stainless steel dish shelf.
- 32½" (819mm) front-to-back, including cutting board and dish shelf.
- Channel assemblies run underneath bottom, featuring stainless steel gussets that accommodate the 1%" (41mm)diameter legs fitted inside.
- · Available with open front or stainless steel sliding doors.

#### **Controls**

- Individual controls offer a wide range of temperature settings
- Indicator light remain on continuously while control is on.
- · Master switch with pilot light.

#### Electrica

- Each compartment is fitted with an element with a rating of 750-watt at 120-volt, 713-watt at 208-volt, or 950-watt at 240-volt.
- 6' (1829mm) cord and plug.
- 120-volt units are single phase. 208- and 240-volt units available in single- and three-phase.

### Sliding Doors (when indicated)

- 22 gauge stainless steel construction complete with recessed stainless steel handle.
- Doors sit within an exclusive rollerless track assembly, providing easier cleaning and lower maintenance.







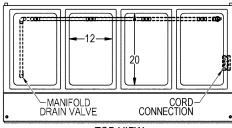
EG30.17A Rev. 03/18

<sup>\*</sup> Available in 208-volt and three-phase. See chart on back page.

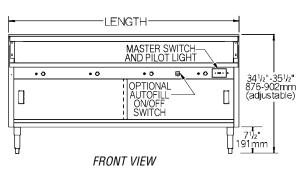


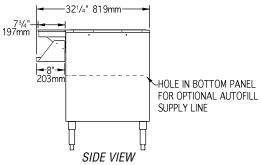
| Item No.:    |  |
|--------------|--|
| Project No.: |  |
| S.I.S. No.:  |  |
|              |  |

# Spec-Master® Sealed Well Hot Food Tables—Enclosed Base, Stationary



TOP VIEW





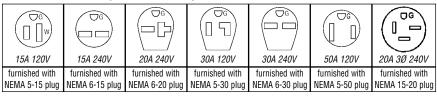
(note: unit with sliding doors shown)

| <u>s</u>                      | INGLE-PHA                        | SE    |              | <u> </u>                      | IREE-PHASE                       | *     |              | l                 |                    |      |           |     |             |
|-------------------------------|----------------------------------|-------|--------------|-------------------------------|----------------------------------|-------|--------------|-------------------|--------------------|------|-----------|-----|-------------|
| WITH OPEN<br>FRONT<br>model # | WITH SLIDING<br>DOORS<br>model # | amps  | NEMA<br>plug | WITH OPEN<br>FRONT<br>model # | WITH SLIDING<br>DOORS<br>model # | amps  | NEMA<br>plug | # of top openings | electrical<br>data | len  | gth<br>mm |     | eight<br>kg |
| SHT2OB-120                    | SHT2CB-120                       | 12.5A | 5-15P        | n/a                           | n/a                              | -     | -            | 2                 | 1500W, 120V        | 33″  | 838       |     | 90.7        |
| SHT2OB-208                    | SHT2CB-208                       | 6.9A  | 6-15P        | SHT2OB-208-3                  | SHT2CB-208-3                     | 6.0A  | 15-20P       | 2                 | 1428W, 208V        | 33″  | 838       | 200 | 90.7        |
| SHT2OB-240                    | SHT2CB-240                       | 7.9A  | 6-15P        | SHT2OB-240-3                  | SHT2CB-240-3                     | 6.9A  | 15-20P       | 2                 | 1900W, 240V        | 33″  | 838       | 200 | 90.7        |
| SHT30B-120                    | SHT3CB-120                       | 18.8A | 5-30P        | n/a                           | n/a                              | -     | -            | 3                 | 2250W, 120V        | 48"  | 1219      | 240 | 108.9       |
| SHT30B-208                    | SHT3CB-208                       | 10.3A | 6-15P        | SHT3OB-208-3                  | SHT3CB-208-3                     | 6.0A  | 15-20P       | 3                 | 2142W, 208V        | 48″  | 1219      | 240 | 108.9       |
| SHT30B-240                    | SHT3CB-240                       | 11.9A | 6-15P        | SHT3OB-240-3                  | SHT3CB-240-3                     | 6.9A  | 15-20P       | 3                 | 2850W, 240V        | 48″  | 1219      | 240 | 108.9       |
| SHT40B-120                    | SHT4CB-120                       | 25.0A | 5-50P        | n/a                           | n/a                              | -     |              | 4                 | 3000W, 120V        | 63½" | 1613      | 280 | 127.0       |
| SHT40B-208                    | SHT4CB-208                       | 13.7A | 6-20P        | SHT40B-208-3                  | SHT4CB-208-3                     | 9.1A  | 15-20P       | 4                 | 2856W, 208V        | 63½" | 1613      | 280 | 127.0       |
| SHT40B-240 *                  | SHT4CB-240                       | 15.8A | 6-20P        | SHT4OB-240-3                  | SHT4CB-240-3                     | 10.5A | 15-20P       | 4                 | 3800W, 240V        | 63½" | 1613      | 280 | 127.0       |
| SHT50B-208*                   | SHT5CB-208*                      | 17.2A | 6-30P        | SHT50B-208-3                  | SHT5CB-208-3                     | 11.9A | 15-20P       | 5                 | 3750W, 208V        | 79"  | 2007      | 320 | 145.2       |
| SHT50B-240                    | SHT5CB-240*                      | 19.8A | 6-20P        | SHT50B-240-3                  | SHT5CB-240-3                     | 13.7A | 15-20P       | 5                 | 4750W, 240V        | 79″  | 2007      | 320 | 145.2       |

<sup>\*</sup> All Three-Phase units and Single-Phase 5-well units available in 208V and 240V only.

#### Receptacle configurations required

See chart below for required NEMA receptacle.



## **FLEX-MASTER®** Overshelf Kits

Both kits include two 16/304 overshelves and four 30" (762mm) posts. Add suffix specified to order kit (ex: SHT30B-120-FM), or design your own using standard components from EG30.18.

| description                                  | add suffix |
|--|------------|
| 10" (254mm) overshelves                      | -FM        |
| 15" (381mm) overshelves, plus one ladle rack | -FMU       |
| plas one ladic rack                          |            |

#### **EAGLE GROUP**

100 Industrial Boulevard, Clayton, DE 19938-8903 USA

Phone: 302-653-3000 • Fax: 302-653-2065

www.eaglegrp.com

Foodservice Division: Phone 800-441-8440

MHC/Retail Display Divisions: Phone 800-637-5100

Printed in U.S.A. ©2018 by Eagle Group

Rev. 03/18